

# **Temposonics**®

Magnetostrictive Linear Position Sensors

# **EH IO-Link Data Sheet**

- High pressure resistant sensor rod
- Operating temperature up to +75 °C (+167 °F)
- Small & compact Ideal for standard hydraulic cylinders



#### **MEASURING TECHNOLOGY**

The absolute, linear position sensors provided by MTS Sensors rely on the company's proprietary Temposonics® magnetostrictive technology, which can determine position with a high level of precision and robustness. Each Temposonics® position sensor consists of a ferromagnetic waveguide, a position magnet, a strain pulse converter and supporting electronics. The magnet, connected to the object in motion in the application, generates a magnetic field at its location on the waveguide. A short current pulse is applied to the waveguide. This creates a momentary radial magnetic field and torsional strain on the waveguide. The momentary interaction of the magnetic fields releases a torsional strain pulse that propagates the length of the waveguide. When the ultrasonic wave reaches the end of the waveguide it is converted into an electrical signal. Since the speed of the ultrasonic wave in the waveguide is precisely known, the time required to receive the return signal can be converted into a linear position measurement with both high accuracy and repeatability.

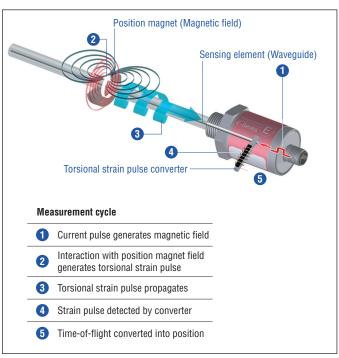


Fig. 1: Time-of-flight based magnetostrictive position sensing principle

## **EH SENSOR**

Robust, non-contact and wear free, the Temposonics® linear position sensor provide high durability and precise position measurement feedback in harsh industrial environments. Measurement accuracy is tightly controlled by the quality of the waveguide manufactured exclusively by MTS Sensors.

Temposonics® EH is a compact rod-style sensor and the ideal solution for direct stroke measurement in small hydraulic cylinders. The position magnet mounted on the piston head of the hydraulic cylinder travels over the sensor rod with the built-in waveguide to provide a precise, non-contact position measurement. The EH is ideal for a variety of applications including: fluid power, food industry, plastic industry, glass and ceramics, energy sector, machine tools and testing machines. Temposonics® EH with IO-Link allows customers to adjust parameters including measuring direction, resolution or offset. In addition, a switching state can be outputted in parallel to the transfer of the position value. The switching points as well as the switching logic can be parameterized. IO-Link is an open standard according to IEC 61131-9. It is a serial, bi-directional point-to-point connection for signal transmission and energy supply. The bi-directional communication enables consistent communication between sensors and the controller as well as consistent diagnostic information down to the sensor level.




Fig. 2: Typical application: Plastics processing

# **TECHNICAL DATA**

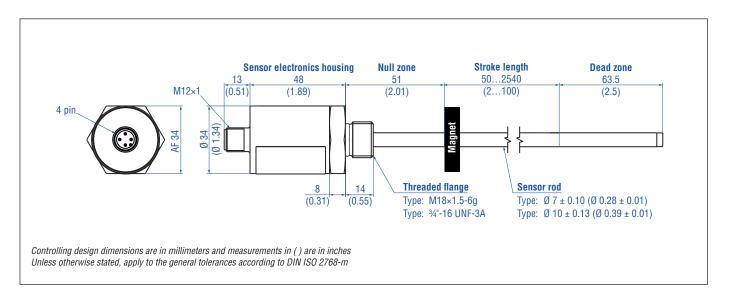
Output	
Interface	Digital
Transmission protocol	10-Link V1.1
Data format	32 bit signed (position in μm)
Data transmission rate	COM3 (230.4 kBaud)
Process data device – master	4 bytes
Process data master – device	0 bytes
Error value	0
Measured value	Position
Measurement parameters	
Resolution 1	5 μm, 10 μm, 20 μm, 50 μm or 100 μm
Cycle time	minimum 1 ms (master dependent)
Linearity <sup>2</sup>	$\leq$ ±0.02 % F.S. (minimum ±60 $\mu$ m)
Repeatability	$\leq$ ±0.005 % F.S. (minimum ±20 $\mu$ m)
Operating conditions	
Operating temperature	-40+75 °C (-40+167 °F)
Humidity	90 % rel. humidity, no condensation
Ingress protection	IP67 (if mating cable connector is correctly fitted)
Shock test	100 g (single shock) IEC standard 60068-2-27
Vibration test	15 g / 102000 Hz IEC standard 60068-2-6 (resonance frequencies excluded)
EMC test	Electromagnetic emission according to EN 61000-6-3 Electromagnetic immunity according to EN 61000-6-2 The sensor meets the requirements of the EC directives and is marked with <b>C €</b> .
Magnet movement velocity	Any
Design / Material	
Sensor electronics housing	Stainless steel 1.4305 (AISI 303); option: Stainless steel 1.4404 (AISI 316L)
Sensor rod	7 mm (0.28 in.) rod-Ø: Stainless steel 1.4301 (AISI 304) 10 mm (0.39 in.) rod-Ø: Stainless steel 1.4306 (AISI 304L); option: Stainless steel 1.4404 (AISI 316L)
Stroke length	502540 mm (2100 in.)
Operating pressure	7 mm (0.28 in.) rod-Ø: 300 bar (4351 psi), 450 bar (6527 psi) peak 10 mm (0.39 in.) rod-Ø: 350 bar (5076 psi), 530 bar (7687 psi) peak
Mechanical mounting	
Mounting position	Any
Mounting instruction	Please consult the technical drawings and the brief instructions (document number: <u>551684</u> )
Electrical connection	
Connection type	M12 (4 pin) male connector
Operating voltage	+24 VDC (±25 %)
Ripple	≤ 0.28 V <sub>pp</sub>
Current consumption	< 50 mA
Dielectric strength	500 VDC (DC ground to machine ground)
Polarity protection	Up to -30 VDC
Overvoltage protection	Up to 36 VDC

<sup>1/</sup> Selectable via IO-Link master

<sup>2/</sup> With position magnet # 251 416-2

Data Sheet

## **TECHNICAL DRAWING**



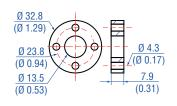
### **CONNECTOR WIRING**

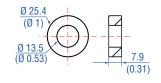
**D44** 

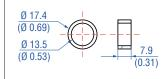
M12 A-coded	Pin	Function
8	1	+24 VDC (±25 %)
	2	DI/DQ
	3	DC Ground (0 V)
	4	C/Q

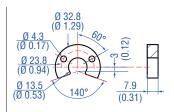
## FREQUENTLY ORDERED ACCESSORIES – Additional options available in our Accessories Guide 551444

#### **Position magnets**









#### Standard ring magnet Part no. 201 542-2

Material: PA ferrite GF20
Weight: Ca. 14 g
Operating temperature:
-40...+105 °C (-40...+221 °F)
Surface pressure: Max. 40 N/mm²
Fastening torque for M4 screws: 1 Nm

#### Ring magnet 0D25.4 Part no. 400 533

Material: PA ferrite
Weight: Ca. 10 g
Operating temperature:
-40...+105 °C (-40...+221 °F)
Surface pressure: Max. 40 N/mm²

#### Ring magnet OD17.4 Part no. 401 032

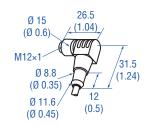
Material: PA neobind Weight: Ca. 5 g Operating temperature: -40...+105 °C (-40...+221 °F) Surface pressure: Max. 20 N/mm²

#### U-magnet OD33 Part no. 251 416-2

Material: PA ferrite GF20
Weight: Ca. 11 g
Operating temperature:
-40...+105 °C (-40...+221 °F)
Surface pressure: Max. 40 N/mm²
Fastening torque for M4 screws: 1 Nm

#### **Cord sets**





# M12 (5 pin) female, straight Part no. 370 673

Ingress protection: IP67 Cable: Shielded, pigtail end Cable length: 5 m (16.4 ft.)

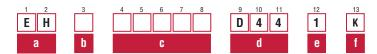
# M12 (5 pin) female, angled Part no. 370 675

Ingress protection: IP67 Cable: Shielded, pigtail end Cable length: 5 m (16.4 ft.)

#### Temposonics® EH IO-Link

Data Sheet

#### **ORDER CODE**



a Sensor model

E H Rod

f Output
K 10-Link

#### b Design

EH rod-style sensor with housing material 1.4305 (AISI 303) and rod material 1.4301 (AISI 304)

- K Flange M18×1.5-6g, 7 mm rod-Ø
- L Flange 3/4"-16 UNF-3A, 7 mm rod-Ø

EH rod-style sensor with housing material 1.4305 (AISI 303) and rod material 1.4306 (AISI 304L)

- M Flange M18×1.5-6g, 10 mm rod-Ø
- **S** Flange 3/4"-16 UNF-3A, 10 mm rod-Ø

EH rod-style sensor with housing material 1.4404 (AISI 316L) and rod material 1.4404 (AISI 316L)

- F | Flange 3/4"-16 UNF-3A, 10 mm rod-Ø
- W Flange M18×1.5-6g, 10 mm rod-Ø

#### c Stroke length

X	Х	X	X	M	00502540 mm
Х	Х	Х	Х	U	002.0100.0 in.

#### Standard stroke length (mm)\*

- '		
Stroke length	Ordering steps	
50 500 mm	5 mm	
500 750 mm	10 mm	
7501000 mm	25 mm	
10002540 mm	50 mm	

#### Standard stroke length (in.)\*

Stroke length	Ordering steps
2 20 in.	0.2 in.
20 30 in.	0.5 in.
30 40 in.	1.0 in.
40 100 in	2 0 in

#### d | Connection type

D 4 4 M12 (4 pin) male connector

# e Operating voltage 1 +24 VDC (±25 %)

### **DELIVERY**



Accessories have to be ordered separately.

Operation manuals & software are available at: www.mtssensors.com

<sup>\*/</sup> Non standard stroke lengths are available; must be encoded in 5 mm / 0.1 in. increments



UNITED STATES 3001 Sheldon Drive

MTS Systems Corporation Cary, N.C. 27513

Sensors Division Phone: +1 919 677-0100

E-mail: info.us@mtssensors.com

GERMANY Auf dem Schüffel 9

MTS Sensor Technologie 58513 Lüdenscheid GmbH & Co. KG Phone: +49 2351 9587-0

E-mail: info.de@mtssensors.com

ITALY Phone: +39 030 988 3819 Branch Office E-mail: info.it@mtssensors.com

FRANCE Phone: +33 1 58 4390-28 Branch Office E-mail: info.fr@mtssensors.com

GREAT BRITAIN Phone: +44 79 44 15 03 00 Branch Office E-mail: info.uk@mtssensors.com

CHINA Phone: +86 21 6485 5800 Branch Office E-mail: info.cn@mtssensors.com

**JAPAN** Phone: +81 42 707 7710 Branch Office E-mail: info.jp@mtssensors.com

www.mtssensors.com

**Document Part Number:** 

551816 Revision A (EN) 03/2018

